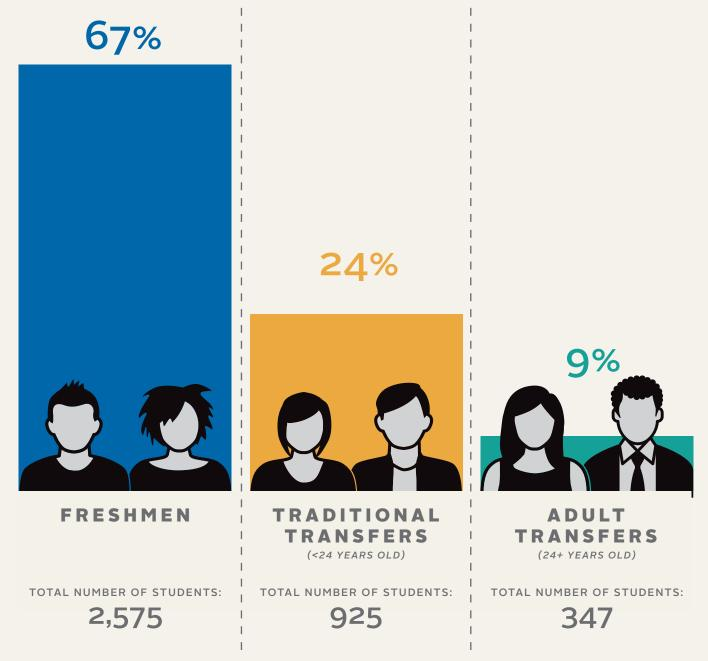
2018 NEW UNDERGRADUATE FALL ENROLLMENT



NUMBERS MAY NOT ADD TO 100% DUE TO ROUNDING.

NUMBERS BASED ON DEGREE-SEEKING STUDENTS.



2018 NEW ENROLLMENT PROFILE: FRESHMEN

THE
TOP 3 STATES
ARE CALIFORNIA,
MICHIGAN AND OHIO



310 ENROLLED IN THE UNIVERSITY HONORS PROGRAM

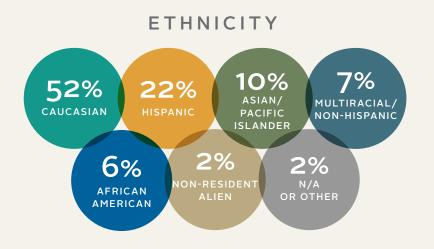
148 ENROLLED IN THE PATHWAYS PROGRAM IN HEALTH SCIENCES

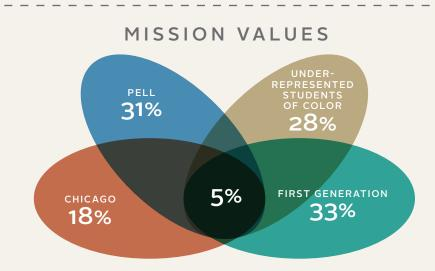
CHICAGO 18% SUBURBS 44% ILLINOIS 3%

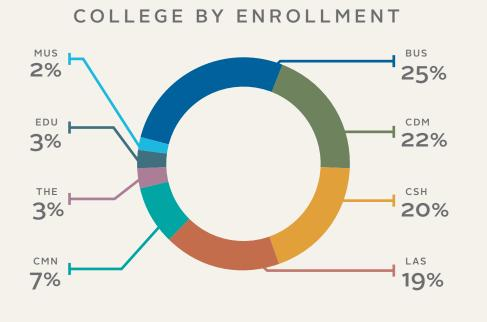
*OUT OF COUNTRY 1%

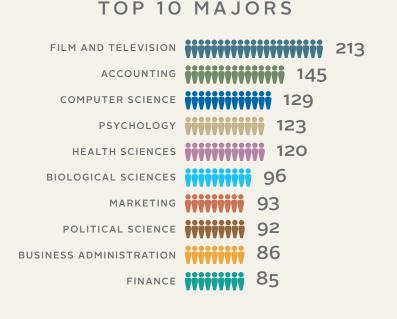
OUT OF STATE*

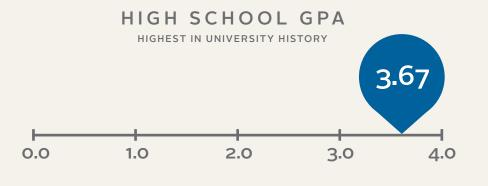
51 INTERNATIONAL STUDENTS BASED ON F1 OR J1 VISA STATUS

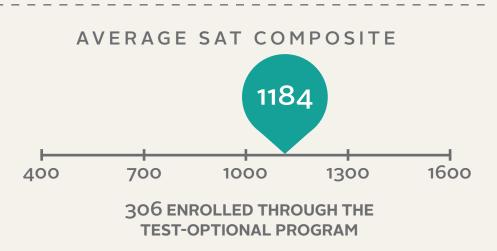












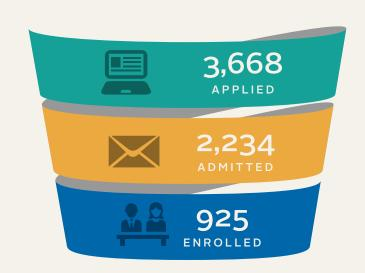




2018 NEW ENROLLMENT PROFILE:

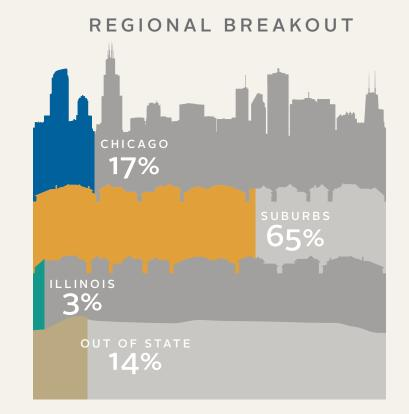
TRADITIONAL TRANSFERS

(<24 YEARS)



74 NEW DAPP STUDENTS

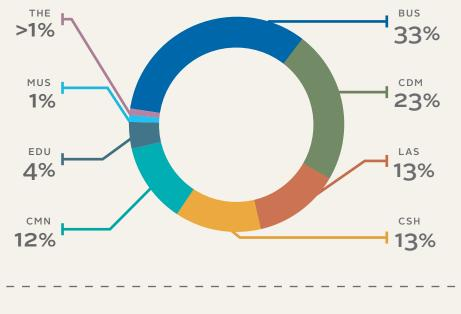
ALL AGES INCLUDED



UNKNOWN 1%
OUT-OF-COUNTRY <1%

ETHNICITY 14% 47% 7% 22% ASIAN/ PACIFIC ISLANDER AFRICAN CAUCASIAN **AMERICAN** 4% 2% 5% MULTIRACIAL/ N/A OR OTHER NON-RESIDEN ALIEN NON-HISPANIC

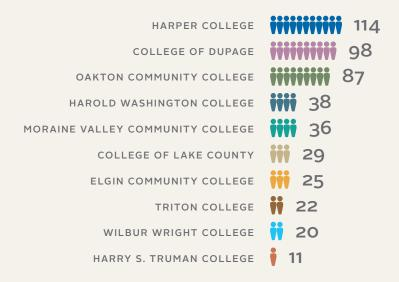
COLLEGE BY ENROLLMENT



AVERAGE INCOMING COLLEGE GPA



TOP 10 COMMUNITY COLLEGE FEEDERS



67% FROM COMMUNITY COLLEGES



AVERAGE AGE
21 YEARS OLD



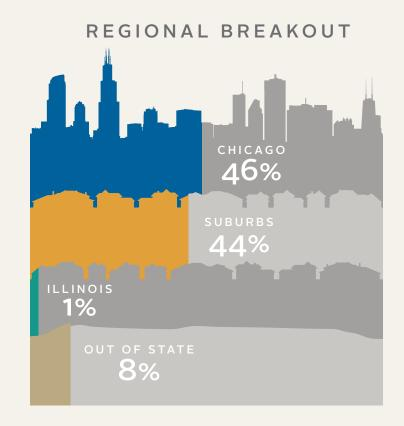
2018 NEW ENROLLMENT PROFILE:

ADULT TRANSFERS

(24+ YEARS)

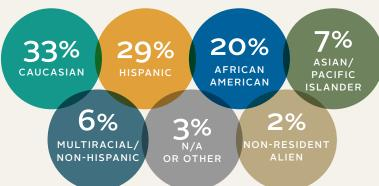


74% FROM COMMUNITY COLLEGES



UNKNOWN 1%

ETHNICITY

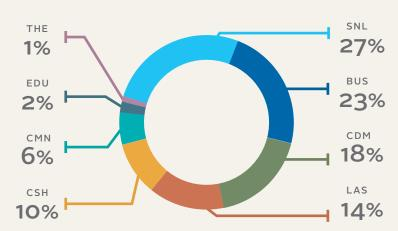


ETHNICITY

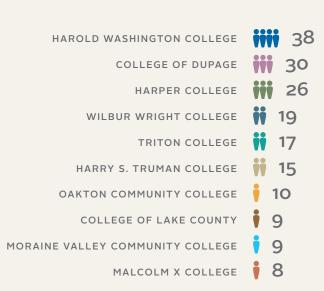
TOP 10 MAJORS



COLLEGE BY ENROLLMENT



TOP 10 COMMUNITY COLLEGE FEEDERS



AVERAGE AGE

30 YEARS OLD